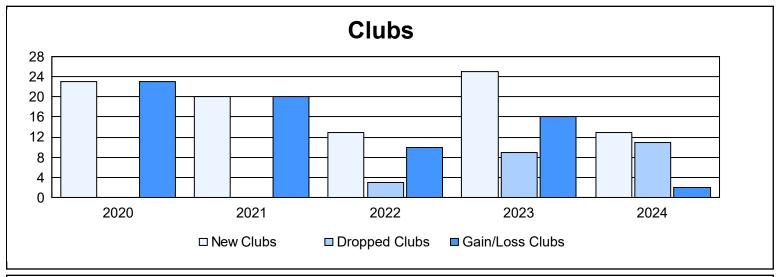
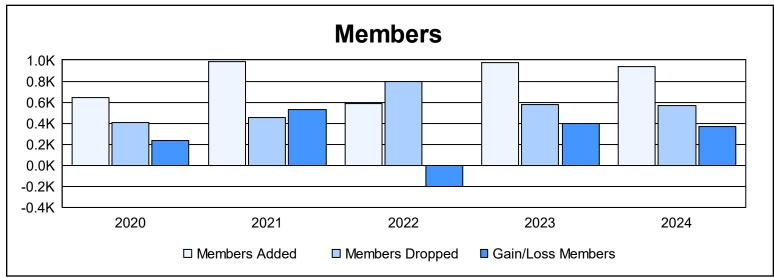
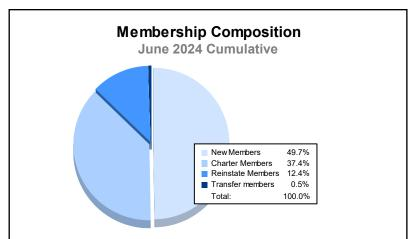
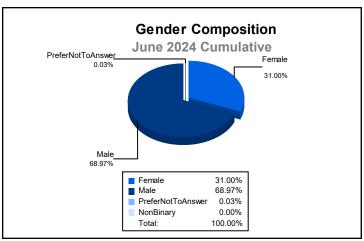
District 325 M As of June 2024 Cumulative

Year	New Clubs	Dropped Clubs	Gain/ Loss Clubs	New Members	Charter Members	Reinstate Members	Transfer Members	Total Member Added	Total Members Dropped	Gain/ Loss Members
2019-2020	23	0	23	131	500	14	2	647	409	238
2020-2021	20	0	20	440	528	12	1	981	450	531
2021-2022	13	3	10	275	295	10	7	587	792	-205
2022-2023	25	9	16	287	613	73	1	974	579	395
2023-2024	13	11	2	467	351	116	5	939	567	372
Average	19	5	14	320	457	45	3	826	559	266









MBR0065 Page 2 of 2 8/14/2024 5:25:08PM